



Hangcha Europe GmbH

Mariechen-Graulich-Straße 12a, 65439 Flörsheim am Main, Germany

Tel: 0049-61453769188 E-mail: admin@hangchaeurope.com

Mob: 0049-16096548808 (Thomas Dittrich) E-mail: thomas.dittrich@hangchaeurope.com Zip Code Area (1,2,3,4,5,6,7)

Mob: 0049-1605272481 (Jens Aßmuth) E-mail: jens.assmuth@hangchaeurope.com Zip Code Area (0,8,9)

www.hangchaeurope.com









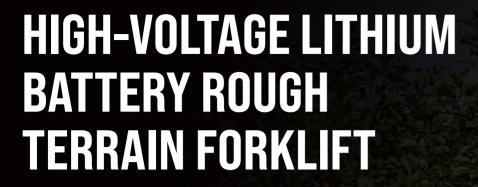






colors, equipment, or specifications detailed in this brochure, or to discontinue individual models. The colors of trucks, delivered may differ slightly from those in brochures.





The 2.5-3.5t high-voltage lithium battery rough terrain forklifts are independently-developed new series lithium battery rough terrain products that combine the advantages of XH series dedicated heavy-duty high-voltage lithium battery forklifts and rough terrain internal combustion forklifts. Representing a breakthrough over the traditional design and a new generation of rough terrain forklifts, the forklift of this series is equipped with pioneered front and rear dual-motor forklift high-voltage drive systems and a new energy vehicle high-voltage platform to offer both performance of rough terrain forklift and comfort of electric forklift.

VOLTAGE

317 V

PROTECTION RATE

IP67


WATER RESISTANCE

100% CHARGE FOR

1.5Ho

Appearance

/ With the inherited classic exterior design of internal co forklifts as well as a sturdy profile and a custom pitch-down stream design, the vehicle is robust and elegant in appearant



2WD & AWD

FASTER & MORE EFFICIENCY.

Compared with low-voltage lithium battery forklifts, high-voltage lithium battery technology can save about 40% of the overall cost during the service cycle.

40%

Low Voltage Lithium Battery Forklift

Hangcha High Voltage



Compared with fuel forklifts, high-voltage lithium battery technology can save about 90% of the overall cost during the service cycle.

90%

Fuel Forkl

Lithium Flectric Fork





6YEARS WARRANTY

HANGCHA provides Li-ion battery (LiFePO4) with 6 years or 12000 hours warranty.

Through disruptive battery and fast charging technolog the charging time is greatly shortened.

Fast charging makes it possible for the whole vehicle to work continuously, shortening the waiting time and greatly improving efficiency.

Get the battery fully charge:



Hangcha High Voltage Electric Forklift Electric Forklift





PERFORMANCE

The design of large passing angle and large distance from the ground, as well as the large-tread tubeless tires, can perfectly adapt to various bad road conditions.

— Hangcha R & D Center

Front tyre:14-17.5

Rear tyre:10.0/75-15.3



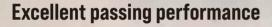


Wide-base deep tread tyres

The drive axle is equipped with wide-base deep tread tires, wet brake, differential mechanism with electronic lock, as well as reinforced steering drive axle, and can better adapt to special working conditions.

Higher specification fork mounting level-3B, more weight can be loaded.





- The differential mechanism lock and one-click switchover between double-drive mode and four-drive mode are specially designed for rugged terrain and harsh natural environments.
- Low vehicle height and the optional low-height mast meet not only outdoor but also indoor and underground site operating requirements.









• The efficient high-torque permanent magnet synchronous motor and the high speed ratio speed reducer offer power performance and handling performance rival that of rough terrain internal combustion forklifts.

HANGCHA

• The new front and rear drive design effectively increase the layout space. The vehicle controller controls the front and rear motor torque to be flexibly distributed according to various special operating conditions.

	High Voltage Lithium Battery Rough Terrain Forklift	Internal Combustion Rough Terrain Forklifts
Travel speed, laden/unladen	24/26km/h	24/26km/h
Lift speed, laden/unladen	620/660mm/s	620/640mm/s
Max. gradeability, S2=5min, laden/unladen	63-52%	58-52%

Excellent heat dissipation performance

• The water chilling system for electric control and motor and the large vent design for rough terrain internal combustion forklift offer quick heat exchange and better heat dissipation

HANGCHA

• The external hydraulic tank integrated with the vehicle frame offers better heat dissipation and ensures the long reliable operations of the hydraulic parts.







Excellent Vision



The panoramic wide-view design offers a wide view through the mast and overhead guard. The horizontal level of the front and rear sides, the left and right sides.

Energy saving and high efficiency

- Both the drive and operating systems are efficient vehicle-grade permanent magnet synchronization systems with low energy consumption.
- With a super fast charging technology, the long-lasting large-capacity lithium battery can be fully charged in about 1.5 hours so that the time of waiting for operations is significantly reduced.
- The LED lighting system of the vehicle has low energy consumption and a longer service life.





Safety and reliability

- The wet brake drive axle and the large swing angle steering drive axle, peers for rough terrain internal combustion forklifts, have good versatility and guaranteed quality.
- Electrical connectors of the vehicle are designed to be waterproof and main high-voltage electrical components reach the dust and water resistance level of IP67. The electrical system has high-voltage interlocking.







Each product of this series is equipped with a CATL lithium battery and can be equipped with an optional automatic fire extinguisher for safer use. The suspended shock-absorbing battery pack offers higher reliability of the battery.

Inherited from the rough terrain internal combustion series, the suspended overhead guard and the





Comfort and convenience

- The multi functional color-screen instruments are designed to have graphical interfaces and display data clearly.
- The fully enclosed instrument cover and the low-noise gear pump further reduce the noise of the vehicle.
- The wide-opened hood, detachable front and rear baseplates and detachable double water tank lids facilitate repair and maintenance.



Features

Standard duplex mast, fork, fork carriage and load backrest	•	
Stamped iron hood	•	
Stamped stainless steel boarding step	•	
Load sensing steering system	•	
Fork descending buffering	•	
SPE power selection	•	
Electronic water pump	•	
Heat dissipater	•	
Expansion tank	•	
Duplex multiway valve	•	
Silent gear pump	•	
Widened load backrest	•	
Widened fork carriage	•	
Differential mechanism lock	•	
Free triplex mast		0
Built-in side shifter		0
Accessories for other specifications		0
Forks of other lengths		0
Cab		
Electronic fan	•	
Toolbox, folder	•	
Suspended safety seat	•	
Operator presence sensing system (OPS)		0
Start with a PIN code or by swiping a card		0
Cab		0
Controls and instruments		
Multi-function color-screen combination instrument	•	
Integrated fuse box	•	
Two-in-one permanent magnet AC traction motor controller	•	
Two-in-one permanent magnet AC oil pump motor controller	•	
Two-in-one DC-DC power supply VCU controller	•	
MSD maintenance switch		
	•	
Emergency shut-off switch Mileage display, operating time display		
	•	
Safety		
The gas spring of the hood with a touch-proof mechanism	•	
Handbrake with a touch-proof mechanism	•	
Reversing buzzer	•	
Reverse armrest (containing a horn button)	•	
Suspended overhead guard	•	
Tilt cylinder jacket	•	
Left and right rear view mirrors		0
Reversing video		0
Lockable hood		0
Fire extinguisher		0
High and low overhead guards		0
Lights		
LED combination headlights and tail lights	•	
Rear working light	•	
Alarm light	•	
Front/rear blue lights	•	0
		0
Other Other		
Charging muzzle meets national standards	•	
Lithium battery pack	•	
Lithium battery pack with low temperature electric heating systems	•	
Traction pin	•	
Hangcha cloud intelligent management system	•	
Level	•	
Solid tire		0
Dedicated lithium battery charger		0
Triple multi-way valve		0
Quadruple multi-way valve		0
		0

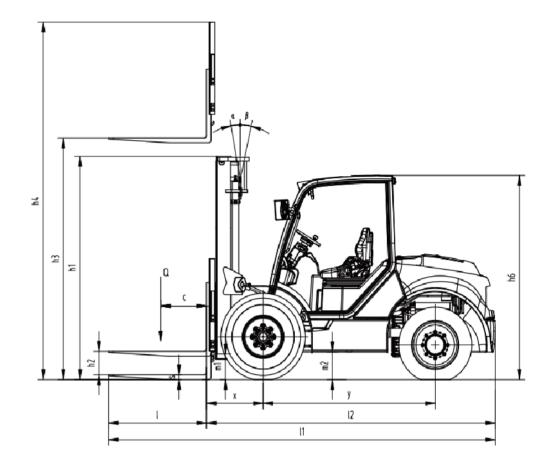
2.5-3.5t Mast Specification

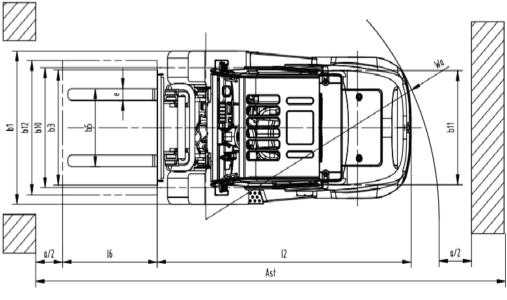
	Model	Max. Fork	Overall height							Free lift						Tilt range Capacity max height						
			Low	ered		Exte	nded		WAL L	ackrest	Wishaus	haalmaak		Overhang					Load Cent	er 500mm		
Туре		Height		nm)		ackrest nm)		backrest im)		ackrest im)	Without backrest (mm)		(mm)		FWD BWD		ISO 22915-2 Counterbalanced trucks with mast			ISO 22915-13 Rough-terrain trucks with mast		
		mm	2.5t	3/3.5t	2.5t	3/3.5t	2.5t	3/3.5t	2.5t	3/3.5t	2.5t	3/3.5t	2.5t	3/3.5t	(°)	(°)	2.5t	3t	3.5t	2.5t	3t	3.5t
	RTH25/35M300	3000	2215	2350	3782	3993	4122	4269	140	150	140	150	585	600	10	12	2500	3000	3500	2500	3000	3500
mast	RTH25/35M330	3300	2365	2500	4082	4293	4422	4569	140	150	140	150	585	600	10	12	2500	3000	3500	2500	3000	3400
≥	RTH25/35M350	3500	2465	2600	4282	4493	4622	4769	140	150	140	150	585	600	10	12	2500	3000	3500	2500	2800	3200
Widevi	RTH25/35M370	3700	2615	2700	4482	4693	4822	4969	140	150	140	150	585	600	10	12	2500	3000	3500	2500	2600	2800
Š	RTH25/35M400	4000	2815	2950	4782	4993	5122	5269	140	150	140	150	585	600	10	12	2500	3000	3400	2100	2400	2500
	RTH25/35M450	4500	3065	3200	5282	5493	5622	5769	140	150	140	150	585	600	10	12	2200	2500	3000	1700	2000	2000
	RTH25/35N400	4000	2115	2300	4860	5025	5122	5269	1255	1275	993	1031	593	618	10	12	2500	2900	3300	2000	2300	2400
	RTH25/35N430	4300	2215	2400	5160	5325	5422	5569	1355	1375	1093	1131	593	618	10	12	2400	2700	3000	1900	2100	2200
e e ast	RTH25/35N450	4500	2265	2450	5360	5525	5622	5769	1405	1425	1143	1181	593	618	10	12	2200	2500	2900	1700	1900	1900
e vie I fre ex m	RTH25/35N470	4700	2365	2550	5560	5725	5822	5969	1505	1525	1243	1281	593	618	10	12	2000	2300	2700	1400	1500	1500
Wide view full free triplex mast	RTH25/35N500	5000	2515	2700	5860	6025	6122	6269	1655	1675	1393	1431	593	618	6	6	1900	2100	2500	1100	1200	1200
	RTH25/35N550	5500	2715	2900	6360	6525	6622	6769	1855	1875	1593	1631	593	618	6	6	1500	1900	2300	800	900	900
	RTH25/35N600	6000	2965	3150	6860	7025	7122	7269	2105	2125	1843	1881	593	618	6	6	1200	1600	1900	600	700	700

SUBTRACT 200kg WITH INTEGRAL SIDESHIFTER, SUBTRACT 300kg WITH EXTERNAL SIDESHIFTER.

High-voltage Lithium Battery Rough Terrain Forklift Specification

			1				ROUP COLTD.		
	1.1	Manufacturer			T	T			
_	1.2	Manufacturer's type designation		CPD25-XY2GE-RT2	CPD30-XY2GE-RT2	CPD35-XY2GE-RT2	CPD25-XY2GC-RT4	CPD30-XY2GC-RT4	CPD35-XY2GC-RT4
Distinguishing mark	1.3	Drive: electric (battery or mains), diesel, petrol, fuel gas		Electric	Electric	Electric	Electric	Electric	Electric
nguish mark	1.4	Operator type: hand, pedestrian, standing, seated, order-picker		Seated	Seated	Seated	Seated	Seated	Seated
gţii a	1.5	Rated capacity/rated load	(kg)	2500	3000	3500	2500	3000	3500
	1.6	Load centre distance	c (mm)	500	500	500	500	500	500
	1.8	Load distance, centre of drive axle to fork	x (mm)	585	600	600	585	600	600
	1.9	Wheelbase	y (mm)	1880	1880	1880	1880	1880	1880
Ħ	2.1	Service Weight	kg	5000	5340	5600	5000	5340	5600
Weight	2.2	Axle loading, laden front/rear	kg	6200/1300	7200/1140	7900/1200	6200/1300	7200/1140	7900/1200
	2.3	Axle loading, unladen front/rear	kg	2100/2900	2340/3000	2300/3300	2100/2900	2340/3000	2300/3300
	3.1	Tyres: solid rubber, superelastic, pneumatic, polyurethane		Pneumatic	Pneumatic	Pneumatic	Pneumatic	Pneumatic	Pneumatic
.92	3.2	Tyre size, front		12-16.5-14PR	14-17.5-14PR	14-17.5-14PR	12-16.5-14PR	14-17.5-14PR	14-17.5-14PR
chas	3.3	Tyre size, rear		27×10-12-12PR	27×10-12-12PR	27×10-12-12PR	10.0/75-15.3-12PR	10.0/75-15.3-12PR	10.0/75-15.3-12PR
Tyres, chassis	3.5	Wheels, number front / rear (x = driven wheels)		2×/2	2×/2	2×/2	2×/2×	2×/2×	2×/2×
≥	3.6	Tread, front	b10 (mm)	1250	1250	1250	1250	1250	1250
	3.7	Tread, rear	b11 (mm)	1205	1205	1205	1190	1190	1190
	4.1	Tilt of mast/fork carriage forward/backward	α/β(°)	10/12	10/12	10/12	10/12	10/12	10/12
	4.2	Height, mast lowered	hı (mm)	2215	2350	2350	2215	2350	2350
	4.3	Free lift	h2 (mm)	140	150	150	140	150	150
	4.4	Lift	h3 (mm)	3000	3000	3000	3000	3000	3000
	4.5	Height, mast extended	h4 (mm)	4122	4142	4142	4122	4142	4142
	4.7	Height of overhead guard (cabin)	h6 (mm)	2200	2200	2200	2200	2200	2200
2	4.20	Length to face of forks	l2 (mm)	3125	3140	3140	3125	3140	3140
Sior	4.21	Overall width	b1 (mm)	1599	1599	1599	1599	1599	1599
Dimensions	4.22	Fork dimensions	s/e/l(mm)	40×122×1220	50×122×1220	50×122×1220	40×122×1220	50×122×1220	50×122×1220
	4.24	Fork-carriage width	p3(mm)	1150	1150	1150	1150	1150	1150
	4.25	Distance between fork-arms	b5(mm)	290~1150	290~1150	290~1150	290~1150	290~1150	290~1150
	4.31	Ground clearance, laden, below mast	m1 (mm)	225	255	255	225	255	255
	4.32	Ground clearance, centre of wheelbase	m2 (mm)	260	290	290	260	290	290
	4.34.1	Aisle width for pallets 1000 x 1200 crossways	Ast (mm)	4635	4650	4650	5085	5100	5100
	4.34.2	Aisle width for pallets 800 x 1200 lengthways		4835	4850	4850	5285	5300	5300
	4.35	Turning radius	Wa (mm)	2850	2850	2850	3300	3300	3300
	5.1	Travel speed, laden/unladen	km/h	24/26	24/26	24/26	24/26	24/26	24/26
ata	5.2	Lift speed, laden/unladen	m/s	0.62/0.66	0.43/0.51	0.43/0.51	0.62/0.66	0.43/0.51	0.43/0.51
l e	5.3	Lowering speed, laden/unladen	m/s	0.5/0.45	0.5/0.45	0.5/0.45	0.5/0.45	0.5/0.45	0.5/0.45
Performance data	5.6	Max. Drawbar pull, laden/unladen	N	40000	42000	42000	40000	42000	42000
- fe	5.8	Max. gradeability, laden/unladen	%	63	55	52	63	55	52
Pe	5.10	Service brake		Hydraulic	Hydraulic	Hydraulic	Hydraulic	Hydraulic	Hydraulic
		Parking brake		Mechanical	Mechanical	Mechanical	Mechanical	Mechanical	Mechanical
	6.1	Drive motor rating S2 60 min (front/rear)	kW	30AC/	30AC/	30AC/	30/15AC	30/15AC	30/15AC
Electric- engine	6.2	Lift motor rating at S3 15%	kW	24AC	24AC	24AC	24AC	24AC	24AC
:lect	6.4	Battery voltage, nominal capacity K5	V/Ah	317/150	317/150	317/150	317/150	317/150	317/150
	6.5	Battery weight	kg	590	590	590	590	590	590
Addition data	10.1	Operating pressure for attachments	MPa	16	16	16	16	16	16





Ast=16+x+Wa+a L6: load length a: Clearance (200mm)

